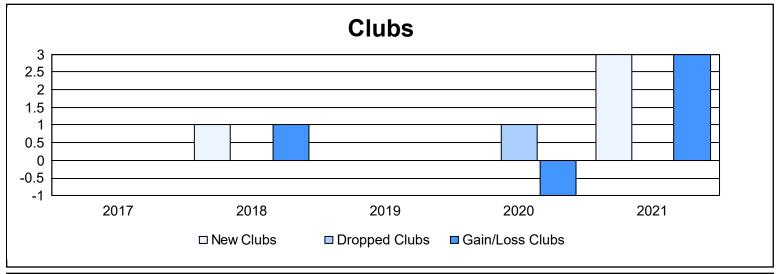
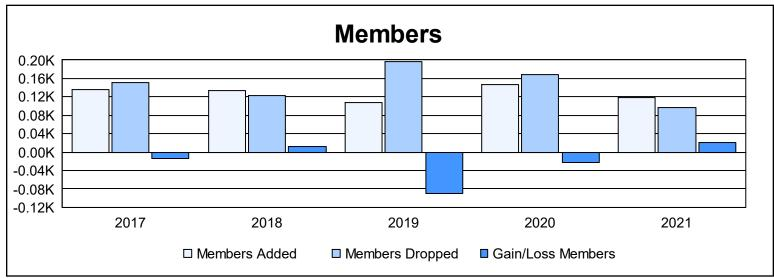
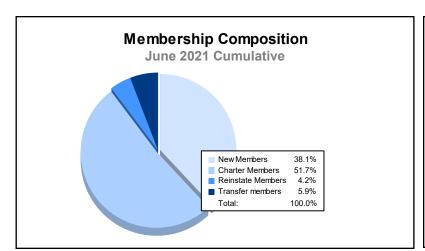
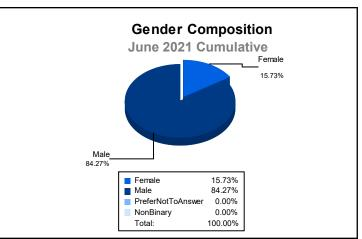
District 110BN As of June 2021 Cumulative

Year	New Clubs	Dropped Clubs	Gain/ Loss Clubs	New Members	Charter Members	Reinstate Members	Transfer Members	Total Member Added	Total Members Dropped	Gain/ Loss Members
2016-2017	0	0	0	129	0	3	4	136	150	-14
2017-2018	1	0	1	100	22	4	8	134	122	12
2018-2019	0	0	0	86	0	3	19	108	197	-89
2019-2020	0	1	-1	109	1	23	13	146	169	-23
2020-2021	3	0	3	45	61	5	7	118	97	21
Average	1	0	1	94	17	8	10	128	147	-19









MBR0065 Page 2 of 2 5/10/2022 2:53:21AM